

Engagement Report, Q2 2022

## **PPlus**

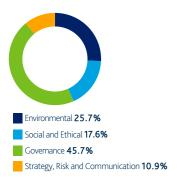
## **EOS at Federated Hermes**

# **Engagement by region**

Over the last quarter we engaged with 438 companies held in the PPlus portfolios on a range of 1,282 environmental, social and governance issues and objectives.

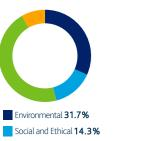
### Global

We engaged with 438 companies over the last quarter.



### Europe

We engaged with 95 companies over the last quarter.



Governance 45.6%

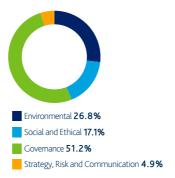
**Developed Asia** 

Strategy, Risk and Communication 8.4%

We engaged with 44 companies over the last quarter.

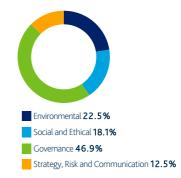
# **United Kingdom**

We engaged with **36** companies over the last quarter.



## Australia & New Zealand

We engaged with **three** companies over the last quarter.

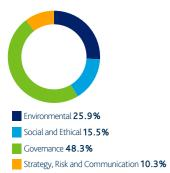


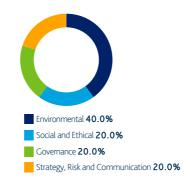
**Emerging & Developing Markets** 

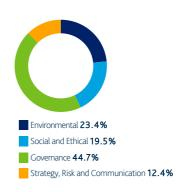
We engaged with 51 companies over the last quarter.

## North America

We engaged with 209 companies over the last quarter.







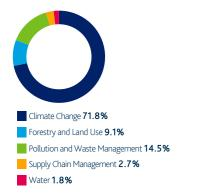
For professional investors only www.hermes-investment.com Engagement Report PPlus

# Engagement by theme

Over the last quarter we engaged with **438** companies held in the PPlus portfolios on a range of **1,282** environmental, social and governance issues and objectives.

#### **Environmental**

Environmental topics featured in 25.7% of our engagements over the last quarter.



### Social and Ethical

Social and Ethical topics featured in **17.6%** of our engagements over the last quarter.



### Governance

Governance topics featured in 45.7% of our engagements over the last quarter.



### Strategy, Risk and Communication

Strategy, Risk and Communication topics featured in 10.9% of our engagements over the last quarter.

