

Engagement Report, Q4 2020

# **PPlus**

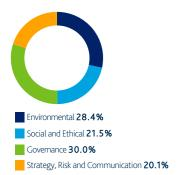
## **EOS at Federated Hermes**

## **Engagement by region**

Over the last quarter we engaged with 356 companies held in the PPlus portfolios on a range of 1,024 environmental, social and governance issues and objectives.

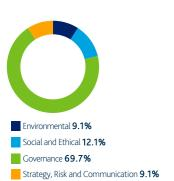
### Global

We engaged with 356 companies over the last quarter.



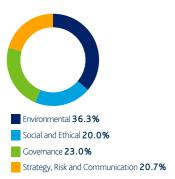
### Australia & New Zealand

We engaged with 21 companies over the last quarter.



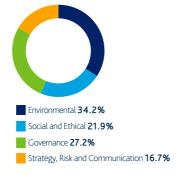
## Europe

We engaged with **88** companies over the last quarter.



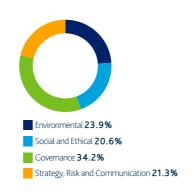
## Developed Asia

We engaged with 45 companies over the last quarter.



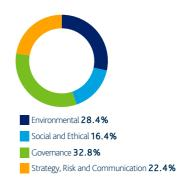
### North America

We engaged with 134 companies over the last quarter.



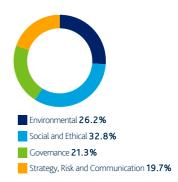
**Emerging & Developing Markets** 

We engaged with **32**companies over the last quarter.



## **United Kingdom**

We engaged with  $\bf 36 \, companies$  over the last quarter.



For professional investors only www.hermes-investment.com

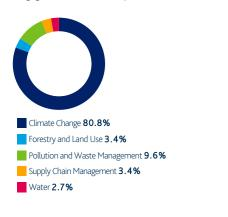
Engagement Report PPlus

# Engagement by theme

Over the last quarter we engaged with 356 companies held in the PPlus portfolios on a range of 1,024 environmental, social and governance issues and objectives.

### **Environmental**

Environmental topics featured in 28.4% of our engagements over the last quarter.



### Social and Ethical

Social and Ethical topics featured in **21.5%** of our engagements over the last quarter.



### Governance

Governance topics featured in 30.0% of our engagements over the last quarter.



## Strategy, Risk and Communication

Strategy, Risk and Communication topics featured in **20.1%** of our engagements over the last quarter.

